

LTX Technical Data Electric Tractor and Transporter

LTX 70

LTX-T 08



first in intralogistics

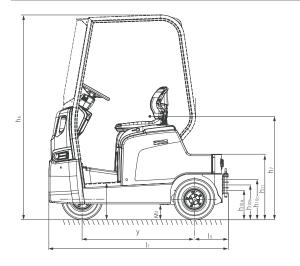
LTX Electric Tractor and Transporter Intelligent pulling

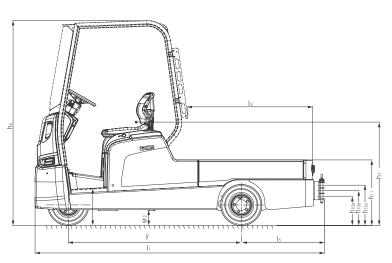
This specification sheet, which conforms to VDI guideline 2198, provides the technical values for the standard equipment only. Different tyres, other masts, the use of accessories, etc. may result in other values.



				_		07111	07111
Distinguishing marks	1.1	Manufacturer				STILL LTX 70	STILL LTX-T 08
	1.2 1.3	Manufacturer's type designation					
		Drive				Electro	Electro
	1.4	Operation		0		Seated	Seated
	1.5	Nominal load capacity/load		Q F	kg N	150 1400	800
	1.7	Rated drawbar pull					1400
	1.9	Wheel base		у	mm	1190	1795
Weights	2.1	Weight incl. battery	with/without cabin		kg	1515/1260	1470/1215
	2.2	Axle weight laden	drive end/load end		kg	662/853	580/1435 740/1530
	2.3	Axle load, unladen	drive end/load end		kg	550/710	580/635 740/730
Tyres/chassis	3.1	Tyres				Superelastic/ pneumatic/Air	Superelastic/ pneumatic/Air
	3.2	Tyre size	drive end			4.00-8/6PR	4.00-8
	3.3	Tyre size	load end			4.00-8/6PR	4.00-8
	3.5	Number of wheels ($x = driven wheel$)	drive end/load end			1/2x	1/2x
	3.7	Track width	load end	b ₁₁	mm	860	860
	4.7	Height to top of overhead guard (cabin)		h₀	mm	2070	2070
	4.8	Seat height relative to SIP		h ₇	mm	1020	1020
	4.12	Coupling height a, b, c		h10	mm	285/340/395	285/340/395
	4.13	Loading height, unladen		h11	mm	645	680
s	4.16	Length of loading platform	with/without cabin	l ₃	mm	265/520	1275/1415
Basic dimensions	4.17	Length of overhang		I ₅	mm	350	840
nen	4.18	Width of loading platform		b9	mm	900	900
c di	4.19	Overall length		₁	mm	1830	2955
Basi	4.21	Overall width		b1	mm	998	998
	4.32	Ground clearance at centre of wheel base		m ₂	mm	135	135
	4.34	Working aisle width		A _{st}	mm	2765	3520
	4.35	Outer turning radius	drive end	W_{af}	mm	1650	2230
	4.35.1	Turning radius	load end	W_{ar}	mm	1115	1290
	4.36	Inner turning radius		b ₁₃	mm	600	600
ta	5.1	Speed	laden/unladen		km/h	11/19	11/20
e da	5.5	Drawbar pull	laden/unladen		Ν	See diagram	See diagram
Performance data	5.6	Max. drawbar pull	laden/unladen		N	See diagram	See diagram
orm	5.7	Gradeability	laden/unladen		%	See diagram	See diagram
Perfe	5.8	Max. gradeability	laden/unladen		%	See diagram	See diagram
	5.10	Brakes				Hydraulic/electric	Hydraulic/electric
Electric engine	6.1	Drive motor, output S2 60 min			kW	4.5	4.5
en	6.3	Battery equipment to DIN 4353/35/36 A, B, C				DIN 43531 A	DIN 43531 A
ctric	6.4	Battery capacity K₅			V/Ah	48 V 3PzS 345/375	48 V 3PzS 240
Ele	6.5	Battery weight			kg	560	394
	10.7	Sound pressure level L _{PAZ} (driver's seat)			dB(A)	60	60
Misc.	10.8	Trailer coupling, type/DIN				3-steps-coupling	3-steps-coupling
M	10.9	Height step	min./max.		mm	350/370	350/370
		Battery change				Lateral	Lateral

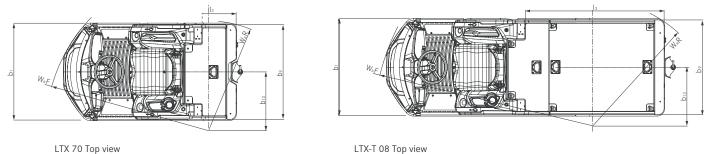
LTX Electric Tractor and Transporter **Technical Drawings**





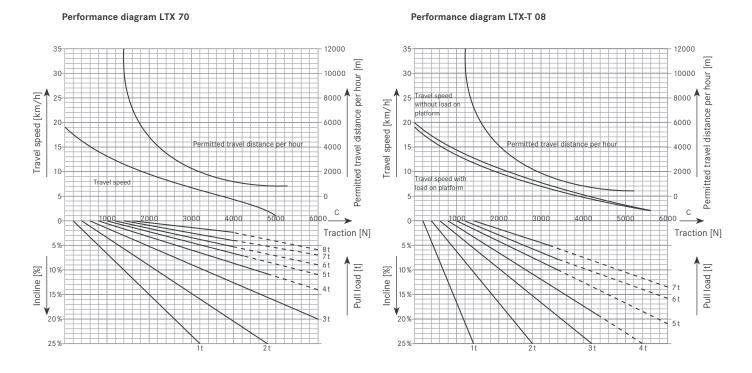
LTX 70 Side view

LTX-T 08 Side view



LTX 70 Top view

Performance diagram



Where the pull load is indicated by a solid line. It is possible to re start the equipment on an incline after stopping.

The permitted travel distance per hour is the total distance including the return journey and descents. It is recommended to use trailers with brakes if the trailer weight is more than 2.5 t and for all trailer loads if there is travel on inclines/gradients.

3

LTX Electric Tractor and Transporter Detailed Photos



Lateral battery change



Pedestrian function



Step



LED daytime driving lights



STILL Ramp Indicator



Large footwell



Adjustable steering column



Low access step and spacious footwell

LED daytime driving lights – low energy consumption, high safety level, long durability

Pedestrian operation provides efficient production supply

Three letters stand for the next stage of evolution in electric tractors and transport vehicles: LTX. This forward-looking forklift truck pulls up to eight tonnes quickly and reliably to wherever you want – whether indoors or outdoors. The automatic parking brake ensures safe starting on ramps and easy dismounting: It is activated as soon as the vehicle is stationary. The STILL Ramp Indicator also informs the driver at all times of the current incline or gradient. Achieving optimal forklift truck utilisation has never been easier. Even frequent entry and exit over short distances is a thing of the past with the LTX, as with pedestrian operation the vehicle follows the operator at every turn.

It is not just the low access step that makes it comfortable to take your seat in the truck: The driver's seat that is also used in the forklift sector impresses with its excellent springing and cushioning, while the spacious footwell also provides sufficient space for the largest work shoes. The durable and environmentally friendly LED daytime driving lights ensure the vehicle is visible at all times – a significant plus for safety at work. The multifunctional use, whether in the production supply, as tugger train, in the facility management or in the transport of luggage at airports: The future of more efficient horizontal transports has begun.

Extensive Equipment

Power

- High handling rate: pulls and transports loads of up to 8 tonnes
- Fast transport of goods thanks to top speed of up to 20 km/h and high gradeability
- Optimal forklift truck utilisation: gradient display informs you at a glance of the current incline and gradient situation

Precision

- Couple trailer quickly and safely with clear view of the trailer coupling
- Precision at the touch of a button: reversing device enables you to drive the tractor safely and precisely up to the trailer
- Sensitive acceleration and steering guarantee that goods are transported safely and smoothly

Ergonomics

- Pedestrian operation: simply touching a button saves frequent exits and entries on short stretches
- Comfortable seats: STILL has designed modern sprung and cushioned driver's seats for its forklift trucks to provide high levels of comfort
- Easy access thanks to low step
- Simple, fast, stress-free: lateral battery change gives renewed energy in just a few moments

- Always hands-free: generous storage facilities in the truck, e.g. for documents, drinking bottles and mobile devices
- Easily accessible load bed height of 680 mm (transporter) and 645 mm (tractor)

Compactness

Compact design and extreme manoeuvrability for optimum working performance, combined with sensitive drive control

Safety

- Optimum safety through combination of three braking systems: electric brake, hydraulic brake and automatic parking brake
- Be seen: LED daytime driving lights make the vehicle clearly visible to other drivers
- No unintended rolling away: the automatic parking brake is activated as soon as the truck is stationary

Environmental Responsibility

- Long-lasting and energy-saving LED lamps
- Low wear and long service intervals of 1,000 operating hours
- High durability of the tractor battery through easy maintenance: Battery's acid level is monitored and shown in the display
- Blue-Q efficiency mode saves up to 10 per cent energy at the press of a button with no loss of performance
- Over 95 percent of all installed materials are recyclable



LTX Electric Tractor and Transporter Equipment Variants



		LTX 70	LTX-T 08
	Sprung and cushioned chassis	•	•
	Integrated storage facilities, drink holder		•
	LCD display to show active operating statuses	•	•
	Adjustable steering column	•	•
	12 V vehicle socket	•	•
	Sprung driver's seat, adjustable to truck length and weight	•	•
cab	Sprung driver's seat, adjustable to truck length and weight, with seat heating	0	0
Driver's cab	Lap belt for driver's seat	0	0
Drive	Removable clipboard	0	0
_	Driver's cab, height 2,070 mm	0	0
	Weather protection, height 2,070 mm	0	0
	Load protection grid to secure the load in the direction of travel	0	•
	Ventilator in the cab	0	0
	Display in km/h	•	•
	Display in mph	0	0
S	Maintenance-free drive motor	•	•
Drives	Fully enclosed drive motor	•	•
	Integral current and temperature sensors for function monitoring	•	•
	Regenerative braking system	•	•
Brake	Energy recovery when braking	•	•
B	Hydraulic operating brake	•	•
	Automatic parking brake	•	•
	FleetManager: access authorisation, shock detection, reports	0	0
	PIN code access, keyless, with rotary control	0	0
e	Lighting in accordance with German Road Traffic Licensing Regulation	0	0
Janc	Display of ramp angle in % for travel on inclines and gradients STILL Ramp Indicator	•	•
forn	Incline start assistant	•	•
per	Working lights	0	0
and	Lighting unit set high at rear	0	0
Safety and performance	Steering angle-dependant speed control	•	•
Sa	Speed selector switch to limit the max. forward speed preset to 20/12 km/h	0	0
	Reversing device to rear right and left Lashing eyes on the platform	0	•
	Tarpaulin and roof arch construction	0	0
	Battery changing with changing frame and pallet truck	•	•
tem	Lateral battery changing with roller track	0	0
sys	Battery bridge for lateral battery removal and replacement	0	0
Battery system	Built-in charger	0	0
Bat	Additional exterior battery socket	0	0
	Protective skirting at front	0	0
	Trailer coupling with 3 levels at rear	•	•
Jent	Electrically unlocked trailer coupling at rear	0	0
uipn	Trailer coupling at front	0	0
Additional equipment	Data terminal and printer for preparation	0	0
iona	Device holder for the installation of raised lighting units	0	0
dditi	Fastening clamp for terminal, clipboard, mirror and boarding aid	0	0
A	Hydraulic supply to operate hydraulically driven tugger train trailer	0	0
	Pedestrian operation for easy order picking	0	0

● Standard ○ Option — Not available



STILL GmbH Berzeliusstraße 10 D-22113 Hamburg Tel.: +49 (0)40/73 39-20 00 Fax: +49 (0)40/73 39-20 01 info@still.de For further information please visit: www.still.eu

STILL is certified in the following areas: Quality management, occupational safety, environmental protection and energy management.



first in intralogistics